2024

...everywhere we go, to everyone we meet...

Year in Review









CONTENTS

| A Note from Our Pastors4 |
|--------------------------|
| All Campuses5 |
| Fort Lauderdale Campus |
| Coral Springs Campus 10 |
| Sunrise Campus |
| Tamarac (Español) Campus |
| West Boca Campus16 |
| Next Generation18 |
| CLC Network of Schools20 |
| Regional Events22 |
| Global Impact24 |

The theme for 2024 was **CONQUER**, and God has allowed CLC to advance in many aspects this year. We started the year with our 21 Days of Prayer and Fasting, which concluded with two weekends of Nights Ablaze Revival Services, hosting speakers Pastors Nadine Raphael and Moses Omoviye. Our special speakers this year were Joe Gordan, Jeff Hartensfeld, Brandon Clack, Nadine Raphael, Chris Estrada, Sean & Christa Smith, Josh Carter, Nathan Morris, and Rajnish Jacob from India. In 2024 we started First Wednesday Revival Services. Our very own CLC Pastors powerfully continuing to stir the fire of the Holy Spirit within our hearts and reignited a passion to reach our world.

CLC has sent out 12 Global teams this year; and with approximately \$798,205 given to Kingdom Builders, we supported missionaries, planted churches, cared for orphans, and trained pastors all in an effort to Reach, Teach, Plant, and Care for the lost around the world. Teams were sent to San Andreas and Santa Marta, Colombia, Jamaica, Cayman Islands, Guyana, Antigua and Austria. Our youth went to Ecuador and Guatemala, and we had our first Crusade in Jamaica. We were given the joy and privilege of hosting both the Caribbean Fellowship of Assemblies of God (CFAGE) & the Pentecostal Assemblies of the West Indies (PAWI) two prominent Caribbean organizations of pastors & leaders.

Our West Boca campus under the leadership of Pastor Shawn O'Neill moved to Sunday morning services and continues to see growth and impact in this new harvest territory for CLC. We have been able to reach over 100 in our Sunday services.

The impact and influence of CLC has increased tremendously. In this past year, the average weekly "in-person" attendance across all campuses increased right at 500 people, with a weekly "in-person" average of 2750. Our "online" average is between 2700-3000 devices. We thank the Lord for the faithfulness of all our campus pastors and CLC staff. Their incredible sacrifice and commitment enables CLC to be the lighthouse locally, globally and in the future. We honor this high-capacity team of servant leaders.CLC Youth had an incredible year filled with powerful moments! At Youth Camp, over 120 students participated, resulting in 28 salvations and 17 baptisms. Youth Collide Summer Revival services gathered 667 students and 92 leaders, and from that, we've launched a monthly worship service for high school students and a separate service for middle schoolers to encounter God. We had nearly 100 students showcase their talents at our District Fine Arts Festival this year, with all campus' represented.

Vibe Young Adults started "Catch a Vibe" after-service hangouts, creating a welcoming space for young adults to connect and build community. Our serving team has grown, with more young adults stepping up to serve both in Vibe and across CLC ministries. Additionally, the launch of DGHTRS discipleship has drawn new young women, empowering them to grow and walk confidently in their faith. Vibe Nights average attendance was 138, with 14 leaders and 45 serving in ministry.




This year, CLC launched the Bible Engagement Plan. As a congregation, we have walked through Luke, Acts, 1 & 2 Kings, Micah, Joel, Jonah, Amos, Joshua, and Matthew. Our challenge is to **TAP** daily! ("Truth," "Application," "Prayer") Our Spiritual Growth Campaign: **RISE: From the Ashes of Self** saw 157 Life Groups with 1,890 members connected. We also graduated 122 from School of Discipleship; and we had 250 attend the Encounter Retreat.

A huge shout of appreciation to the Pastors and Staff that faithfully, and with excellence, serve you well. Their hearts are to see you become all God has purposed. We celebrate them! And, we thank all the faithful leaders and volunteers that carry the vision of CLC. We are making a major spiritual impact in South Florida, and around the world. Together we are CLC. We are Messengers of HOPE. We are Family. Tell someone, I LOVE OUR CHURCH!!

With Love, Pastors Tom and Candi Manning

ALL CAMPUSES

| New CLC Members65 |
|--|
| Total First Time Guests |
| Guests who became Regular Attenders |
| Total Ministry Volunteers |
| Total Ministry Leaders |
| Total Guests at New Year's Eve Services |
| Total Attendance at Nights Ablaze |
| Total Attendance for First Wednesdays |
| Total Attendance on Good Friday |
| Total Guests at Easter Services91 |
| Total Attendance on Mother's Day |
| Total Attendance on Father's Day 2439 |
| Total Guests at Christmas Eve Services71 |
| Total Guests at Christmas Production |
| LIFE GROUPS (COMBINED) |
| Total Number of Life Groups |
| Total Life Group Leaders |
| Total Connected to a Life Group |
| Total Spiritual Growth Campaign (SGC) Signups 1015 |
| New Life Groups During SGC |



















ENCOUNTER GOD RETREAT

| Total Encounter Participants250 | |
|--|---|
| Total Number of Encounter Retreats 4 | OUTREACH |
| Total Prayer Team Members74 | Total Decisions |
| Total Helps Team Members 48 | Total Water Baptisms 215 |
| Total Spanish Encounter Participants 5 | Total Evangelism Workshops |
| Total Cayman Encounter Participants 51 | Total People Trained in Evangelism 80 |
| SCHOOL OF DISCIPLESHIP | Total Missional Life Groups Mobilized 6 |
| Level 1 Students | Total Missional Projects |
| | Total Volunteers Serving Missional |
| Level 2 Students135+6 (Tamarac) | Impact Projects |
| Level 3 Students 118+4 (Tamarac) | New Harvest Points Launched |
| Total Graduates118+4(Tamarac) | People Reached Weekly Impact |



LIFE GROUPS





Fort Lauderdale

WORSHIP MINISTRY

| ratticipants in Christinas rioduction112 |
|--|
| Participants in Easter Presentation 152 |
| WOMENS MINISTRY |
| Mothers Day (All campuses) 443 |
| Womens Bible Studies (All campuses) 8 |
| Total Registered for Women's Bible Study 590 |
| Total Leaders |











Coral Sorres



| New Members 2 | Total Number of Life Groups 16 |
|--------------------------------------|-------------------------------------|
| Highest Weekend Attendance 611 | Total Life Group Leaders 36 |
| Avg. Weekly Attendance 425 | Total Connected to a Life Group 246 |
| % of Individuals under Age of 18 28% | Total SGC Signups83 |
| Avg. Attendance in Kids 90 | New Life Groups During SGC2 |
| Avg. Attendance in Youth 50 | Total Baptisms 28 |
| Total First Time Guests 103 | Total Salvations 67 |
| Total Easter Impact Overall 650 | Outreach Projects |



| New Members6 | Total Life Group Leaders31 |
|--------------------------------|-------------------------------------|
| Highest Weekend Attendance 346 | Total Connected to a Life Group 178 |
| Avg. Weekly Attendance 243 | Total SGC Signups73 |
| Growth of Young Families 20% | New Life Groups During SGC5 |
| Avg. Attendance in Kids 30 | Total Baptisms13 |
| Avg. Attendance in Youth21 | Total Salvations19 |
| Total First Time Guests 137 | Outreach Projects 10 |
| Total Number of Life Groups 15 | |



Sunise





Tamarac (Español)








| Highest Weekend Attendance 151 | Total SGC Signups32 |
|--------------------------------------|----------------------------------|
| Avg. Sunday Attendance 113 | New Life Groups During SGC |
| % of Individuals under Age of 18 25% | Total Baptisms |
| Avg. Attendance in Kids 27 | Total Salvations |
| Avg. Attendance in Youth | Individuals Serving in Ministry: |
| Total First Time Guests | Red Carpet |
| Total Easter Attendance | Kids 8 |
| Total Easter Impact Overall312 | Production |
| Total Number of Life Groups 8 | |
| Total Life Group Leaders | Music |
| Total Connected to a Life Group 90 | New Volunteers |

| New Members 2 |
|---|
| Highest Weekend Attendance 116 |
| Avg. Weekly Attendance |
| % of Individuals under Age of 18 40% |
| Avg. Attendance in Kids |
| Avg. Attendance in Youth |
| Total First Time Guests |
| Total Number of Life Groups |
| Total Life Group Leaders |
| Total Connected to a Life Group 62 |
| Total SGC Signups24 |
| New Life Groups During SGC5 |
| Total Baptisms |
| Total Salvations |
| Outreach Projects |
| CAMPUS RELAUNCH |
| Families in Attendance at Launch 36 |
| Individuals in Attendance at Launch 103 |
| Volunteers at Launch |
| First Time Guests at Launch |





























Next Gen.

CLC YOUTH

| SURGE KIDS | Avg. Attendance Sunday 166 |
|-------------------------------------|--|
| Avg. Attendance on Sundays 534 | Squad Wars Total Students 169 |
| Total Surge Volunteers | Total Students Collide Youth Revival 667 |
| Total Surge Leaders 44 | Total Leaders Collide Youth Revival92 |
| Total Kids at Summer Camp43 | Total Participants at Youth Camp127 |
| Total Staff at Summer Camp7 | Total Salvations at Youth Camp 28 |
| Avg. Attendance on Wednesdays 39 | Total Baptisms at Youth Camp 17 |
| Total Kids Summer Interns 2 | Total Participants at Fine Arts 80 |
| | Youth SOD Graduated Students |
| VIBE YOUNG ADULTS | Avg. Attendance Youth Life Groups 37 |
| New Life Groups14 | Total Number of First Time Guests130 |
| Total Connected to a Life Group 120 | Total Number of Volunteers |
| Average Attendance VIBE Nights 138 | Total Number of Leaders 59 |
| Avg. Attendance VIBE Sessions 32 | Total Participants at The Big Show 320 |
| Vibe Leaders | Total Participants at Youth Lock In 109 |
| Total Number of Volunteers45 | HOME TEAM |
| | Student Leaders |
| | Adult Leaders23 |

Network of Schools





PRECIOUS PROMISE ACADEMY

| Children Graduated from VPK Program 58 |
|---|
| Children Participating in Summer Programs 115 |
| Staff with Director's Credentials |
| Staff with Staff Credentials |
| Staff with Degrees |
| CHRISTIAN LIFE ACADEMY |
| Total Students |
| Students Receiving Scholarships 144 |
| New Students from PPA |
| CORAL RIDGE CHRISTIAN ACADEMY |
| Children Graduated from VPK Program 16 |
| Children Participating in Summer Programs 58 |
| Staff with Director's Credentials |
| Staff with Staff Credentials |
| Staff with Degrees |



SOUTHEASTERN UNIVERSITY AT CLC

| Total Students Enrolled in Fall 2023 |
|--|
| Total Students Enrolled in Spring 2024 |
| Total Students Enrolled in Summer Internship 2024 16 |
| Total New Enrollment from Spring to Fall |
| Total CLC Departments Served for Practicum in 2023-2024 15 |
| Total Students Graduated in 2023-2024 |
| Total Masters Student Graduate Assistants in 2023-2024 |





Regional Events









FAM JAM

LIGHT THE NIGHT

| Families in Attendance (FTL) 431 | Families in Attendance (FTL) 972 |
|------------------------------------|--------------------------------------|
| Volunteers (FTL)292 | Individuals in Attendance (FTL) 4000 |
| First Time Families (FTL) 159 | Volunteers (FTL)375 |
| | First Time Families (FTL) 595 |
| Individuals in Attendance (CS) 460 | Individuals in Attendance (CS) 725 |
| Volunteers (CS) | Volunteers (CS) |
| Individuals in Attendees (SUN) 457 | Individuals in Attendees (SUN) |
| Volunteers (SUN) 92 | Volunteers (SUN) |
| First Time Guests (SUN) | First Time Guests (SUN) |
| Families in Attendance (TAM) 22 | Families in Attendance (TAM) |
| Individuals in Attendees (TAM) 84 | Individuals in Attendees (TAM) 265 |
| Volunteers (TAM) | Volunteers (TAM) |
| First Time Guests (TAM) | First Time Guests (TAM) 26 |
| Families in Attendance (WB) | Families in Attendance (WB) 57 |
| Individuals in Attendees (WB) 200 | Individuals in Attendees (WB) 198 |
| Volunteers (WB) 40 | Volunteers (WB) 44 |
| First Time Guests (WB) | First Time Guests (WB)51 |



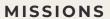
Global Impact



| Caribbean Fellowship of Assemblies of God (CFAGE) Conference: |
|---|
| Countries Represented13 |
| Number of Pastors & Leaders |
| Pentecostal Assemblies of the West Indies (PAWI) Conference: |
| Countries Represented 16 |
| Number of Pastors & Leaders |
| Transformational Church Cohorts: |
| famaica Cohort – Churches Represented |
| amaica Cohort – Number of Pastors and Leaders 262 |
| Guyana Cohort – Number of Pastors and Leaders 578 |
| San Andrés Cohort – Churches Represented25 |
| San Andrés Cohort – Number of Pastors and Leaders 185 |

ONLINE ENGAGEMENT

| Sunday YouTube Views |
|----------------------------------|
| YouTube View Percentage Increase |
| YouTube New Subscribers |
| Facebook Reach140.1K |
| Facebook Profile Visits |
| Instagram Reach |
| Instagram Page Visits |



| Total Given to Kingdom Builders (KB) \$798,205 |
|---|
| Total Given to Projects \$120,823 |
| Total Given to KB/Heart for the House \$193,381 |















We are Kingdom Builders.